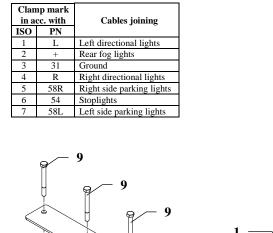
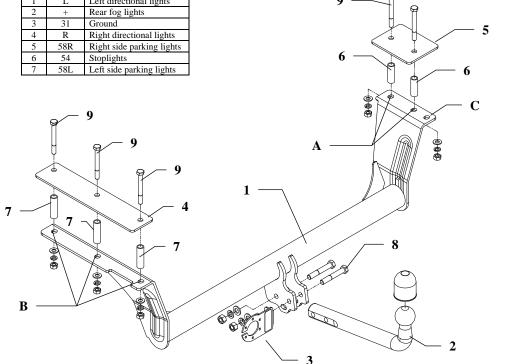
## FITTING INSTRUCTION





This towing hitch is designed to assembly in following cars: OPEL OMEGA "A" CARAVAN, ESTATE, produced since 09.1986 till 03.1994, catalogue no. E15 and is prepared to tow trailers max total weight 2000 kg and max vertical load 75 kg.

### From manufacturer

Thank you for buying our product. Their reliability has been confirmed in many tests. Reliability of towing hitch depends also on correct assembly and right operation. For this reasons we kindly ask to read carefully this instruction and apply to hints.

The towing hitch should be install in points described by a car producer.

# The instruction of the assembly

- 1. To install towing hitch you have to twist off handle (patch) fuel tank bolt.
- 2. Take off muffler from rubber handles and get it lower. Disassemble heat cover over muffler.
- 3. Inside the trunk (in factory marked points) make two (right side, pos. A) and three (left side, pos. B) holes with drill ø17,5mm.
- 4. In made holes put distance sleeves (pos. 6 and 7). On the right side length L=50mm and on the left side length L=60mm (all from the inside).
- 5. Put the main bar of the towing hitch (pos. 1) from below and through holes pos. A and B and distance sleeves and washers (from accessories) fix all with bolts M10x90mm (pos. 9) (from the inside)
- 6. Through hole (pos. C) fix early dismounted fuel tank handle bolt. (see point 1 of this instruction)
- 7. Fix tow-ball (pos. 2) with socket plate (pos. 3) using bolts M12x75mm (pos. 8) from accessories.
- 8. Fix heat cover and hang on the a muffler.
- Tighten all bolts according to the torque shown in the table. 9.
- 10. Connect electric wires of 7-poles socket according to the instruction of the car. (Recommend to make at authorized service station).
- 11. Complete paint layer damaged during installation.

Torque settings for nuts and bolts (8,8):	
<b>M 8 -</b> 25 Nm	<b>M 10 - </b> 55 Nm
<b>M 12 -</b> 85 Nm	<b>M 14 -</b> 135 Nm

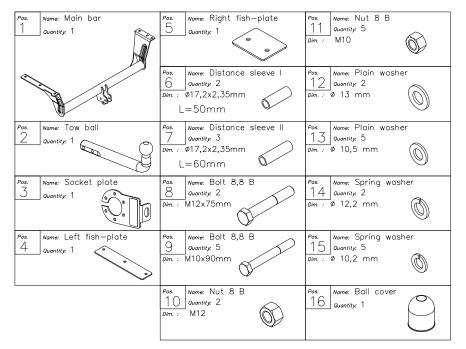
## NOTE

After installation of a towing hitch you should get adequate note in registration book (at authorised service station). The car should be equipped with:

- Indicators
- Tow mirrors

After 1000km of exploitation check all bolts and nuts. The ball of towing hitch must be always kept clear and conserve with a grease.

## Towing hitch accessories:





# PPUH AUTO-HAK Sp.J.

Produkcja Zaczepów Kulowych Henryk i Zbigniew Nejman 76-200 SŁUPSK ul. Słoneczna 16K tel/fax (059) 8-414-414; 8-414-413 E-mail: <u>office@autohak.com.pl</u> www.autohak.com.pl

# Towing hitch (without electrical set)

Class: A50-X Cat. no. E15 Designed for: Manufacturer: OPEL Model: OMEGA "A" Type: CARAVAN, ESTATE produced since 09.1986 till 03.1994

Technical data: D-value: 10,45 kN maximum trailer weight: 2000 kg maximum vertical cup load: 75 kg

## Approval number acc. to regulations EKG/ONZ 55.01: E20-55R-01 0993

### Foreword

This towing hitch is designed according to rules of safety traffic regulations. The towing hitch is a safety component and can be install only by qualified personnel. Any alteration or conversion of the towing hitch is prohibited and would lead to cancellation of design certification. Remove insulating compound and underseal from vehicle (if present) in the area of the matting surfaces of the towing hitch.

The vehicle manufacturer's specifications regarding trailer mass and max. vertical cup mass are decisive for driving whereat values for the towing hitch cannot be exceeded.

D-value formula:

$$\frac{\text{Max trailer weight [kg] x Max vehicle weight [kg]}}{\text{Max trailer weight [kg] + Max vehicle weight [kg]}} X \frac{9,81}{1000} = D [kN]$$